

Recommended Practices for STEP File Compression

Release 1.0

February 12, 2013

Contacts

Jochen Boy ProSTEP iViP Association Dolivostraße 11 64293 Darmstadt / Germany jochen.boy@prostep.com Phil Rosché PDES, Inc. 5300 International Blvd. North Charleston, SC 29418 USA phil.rosche@scra.org Frederic Darré Airbus CIMPA frederic.darre@airbus.com

© CAx Implementor Forum



Table of Contents

1	l	Intr	roduction	3
2	9	Sco	ope	4
3	I	Fur	ndamental Concepts	4
	3	1	Compression Algorithm	4
	3.2		STEP – ZIP File Structure	
	3.3	3	Compressed File Handling	5
4	(mpression Process	
	4.1		Export	
	4.2	2	Import	
	4.3	3	Manual Handling / Compatibility	6
5	I	Ext	tension for External References	6
	5. ⁻	1	File Name Reference	7
	5.2		Reminder – Document Format Properties	
6	ę		EP Compressed File Example	
7	;	STI	EP File Compression Benefits	9
A	nn	ıex	A References 1	0

List of Figures

Figure 1: Illustration of STEP interface options	.3
Figure 2: Illustration of .STP / .STP.Z File Structure	.5
Figure 3: Export producing a set of compressed STEP files	.5
Figure 4: Import of a set of compressed STEP files	.6
Figure 5: Instantiation diagram for Document format Properties	.7
Figure 6: Table of recommended Document Format Properties	.8
Figure 7: STEP compressed file	.8

Document History

Earlier drafts of this document:

- Version 0.2; May 18, 2011 by Frederic Darré
- Version 0.3; July 19, 2011 by Frederic Darré
- Version 0.4; July 29, 2011 by Jochen Boy
- Version 0.5; September 2, 2011 by Jochen Boy
- Version 0.6; June 14, 2012 by Jochen Boy



1 Introduction

With the growing scope covered by STEP due to the latest developments, the average size of STEP files is increasing. The new capabilities included in AP242 "Managed Model Based 3D Engineering", which will be the core data format in the aerospace and automotive, will accelerate this process even further. Hence, there is a need to decrease the size and optimize the performance of file exchange.

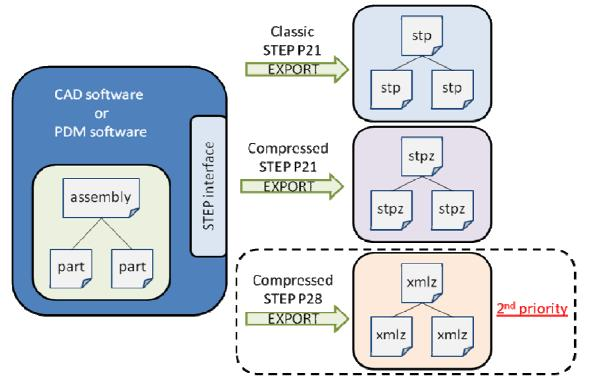
This requirement is generic and will be applicable for data exchange based on all STEP application protocols; foremost AP214, AP203ed2, AP209, and AP242. The main types of information in focus are: 3D exact geometry, 3D PMI, 3D tessellated geometry.

This document provides a basic approach to compress STEP files, using the same approach as in the IFCZIP agreement of the Industry Foundation Class supported by the Implementer Support Group (see [1]).

The compression method can be applied to Part 21 files (ASCII format) as well as Part 28 files (XML format). It shall not be used with the Part 26 files (binary format), as it would provide little to no benefit in this case.

In order to distinguish compressed STEP files as per this recommendation, the interface of creation must use the following files extensions:

• "*.stp.Z" for compressed Part 21 (ASCII) files, or



• "*.xml.Z" for compressed Part 28 (XML) files.

Figure 1: Illustration of STEP interface options

The initial release of this document deals with the compression of Part 21 files. Compression of XML (Part 28) files will be added later, when translators and experiences are available.



2 Scope

The following are within scope of this document:

- Definition of a compression algorithm to be used for STEP files
- Handling specification for import / export interfaces
- Extension for External References
- Example analysis of STEP file compression benefits

The following are outside the scope of this part:

- Description of STEP information related to a specific AP
- Compression of binary (e.g. Part 26) files.

3 Fundamental Concepts

Particular concepts of interest within the scope of this recommendation are described in the following sections.

3.1 Compression Algorithm

All compressed STEP files shall be written using the ZIP compression algorithm according to PKZIP version 2.05. The ZIP file format is being developed by PKWARE, who release the file format specification as public domain (see [2]). This compression format is well-established and widely used. It is, among others, compatible with:

- pkzip/pkunzip
- Windows Compressed Folders
- winzip,
- info-zip
- zlib
- Mac OS X (10.3 and higher)

The same compression mechanism shall be used for the compression of both Part 21 and Part 28 files.

3.2 STEP – ZIP File Structure

The most important rules for the STEP file compression concept are:

- There shall be only a single STEP file in each compressed file.
- The name of the STEP file, and the name of the STEP compressed file shall be the same, i.e. "sample_123.stp" will be compressed in "sample_123.stp.Z".

Note: Version 0.5 and earlier of this document recommended using the file extension "*.stpZ". However, first tests showed that since the basic deflate/inflate mechanism does have no extra place to store the file name, this way the ".stp" extension of the compressed file was lost. For reasons of process stability, the extension of the original STEP file has to be preserved in any case. Thus, the agreement was made to change the extension for compressed STEP files to "*.stp.Z" (additional dot between 'stp' and 'Z').



The compression is applicable to the full product structure, i.e. assembly STEP files (containing product structure information) and part STEP files (containing geometry) will be compressed using the same mechanism.

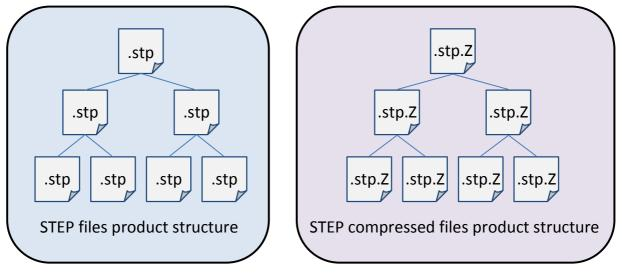


Figure 2: Illustration of .STP / .STP.Z File Structure

3.3 Compressed File Handling

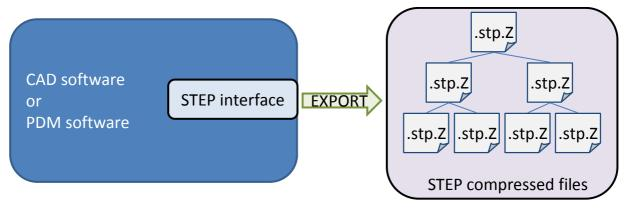
The file extension ("*.stp.Z" / "*.xml.Z") can be associated with any STEP consuming software that is capable of automatically decompressing the .stp.Z / .xml.Z file upon import.

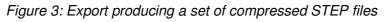
For STEP processors which are not capable of handling this STEP compressed format, there is the possibility to manually unpack the files using any available unzip tool, and then to use the uncompressed STEP files directly with any STEP compatible software (see section 4.3).

4 Compression Process

4.1 Export

The export process is straightforward: The source system's STEP interface creates in a first step the usual STEP files from the selected data, and then compresses each file to create a "*.stp.Z":

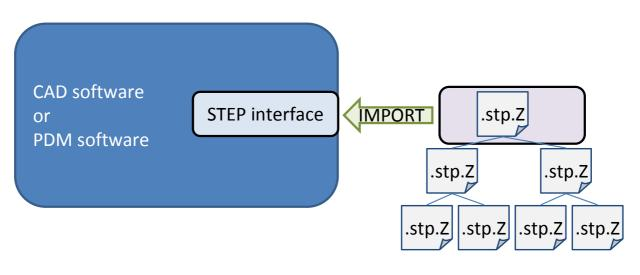






4.2 Import

Just as for classic import, the root file needs to be selected for import. The STEP interface of the target system needs to decompress each "*.stp.Z", and then import and process the contained STEP file, as usual.



STEP compressed files

Figure 4: Import of a set of compressed STEP files

The distinction between compressed and uncompressed STEP files will have to be made by the importing processor, based on file extension ("*.stp" / "*.stp.Z") and file type (ASCII / binary).

4.3 Manual Handling / Compatibility

Compression of exported files, and decompression of files to be imported can also be done manually (or as part of a batch process) in case the involved STEP interface cannot handle the compressed files as per this recommendation directly.

After export, using a ZIP tool compatible with the compression algorithm stated above, create an archive for each STEP file. Make sure that there is only one STEP file per archive, and no subfolders. Then rename the resulting file from "sample_123.zip" or "sample_123.stp.zip" to "sample_123.stp.Z" to obtain a compressed file compliant to this recommendation.

For import, open the "*.stp.Z" file with a compatible archiving tool, and unpack the enclosed STEP file. Handle this file as usual.

This method can be used as a backup solution, but a direct integration of the compress/uncompress method to the STEP interface is the preferred approach.

5 Extension for External References

This paragraph describes how to use compressed STEP files in the context of External References, which are described in the "Recommended Practices for External References" (see [3]). In this case, it is required to clearly identify when a reference links to a plain STEP file, or a compressed STEP file.



5.1 File Name Reference

It is important to note that, when creating the external references, the name of the referenced external file stored in <code>applied_external_identification_assignment.assigned_id</code> in the referencing file (cp. section 2.1 in [3]) shall always be the name of the plain STEP (Part21/28) file, and not the name of the compressed file, i.e. the external reference will always point to "sample_123.stp", regardless of whether it is compressed or not.

The reason is that the compression procedure shall have no impact on the file contents at all. If the STEP files are uncompressed manually first (as described in 4.3), the external references still have to work.

5.2 Reminder – Document Format Properties

In section 2.3 of the aforementioned Recommended Practices, document format properties for the referenced external file as defined as follows:

The Document Format is an additional property which completes the structure displayed in Figure 3 [in [3]], and is attached to the document_file entity. It provides information about the data format of this referenced file.

The format of the referenced file is stored in the descriptive_representation_item.description (see Figure 5):

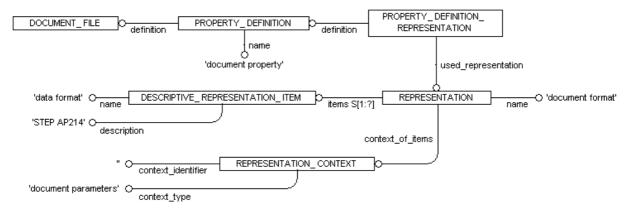


Figure 5: Instantiation diagram for Document format Properties

The list given in Figure 6 extends the list of recommended values for the document format property as defined in [3] with applicable values for the new AP242. Unless noted otherwise, the document format property makes no distinction between assembly and geometry files.

Note also that, as the stored name of the referenced file will always be that of the plain (uncompressed) file as mentioned in section 5.1 above. The same applies for the document format properties; no distinction will be made between compressed and uncompressed STEP File. The reason is that manual handling of the files on either end of the process would lead to inconsistencies.

The importing STEP processor can still unambiguously detect the file format by the file extension ("*.stp" or "*.stp.Z") together with the fact the file is either an ASCII or binary file.



Format property for plain file	Description of referenced file		
'STEP AP203'	STEP (P21) file conforming to the first edition of AP203		
'STEP AP203E2'	STEP (P21) file conforming to the second edition of AP203		
'STEP AP214'	STEP (P21) file conforming to AP214 (IS version or 3 rd edition)		
'STEP AP214 CC06'	STEP (P21) sub-assembly file, conforming to AP214 (IS version or 3 rd edition), conform- ance class 06.		
'STEP AP242'	STEP (P21) file conforming to AP242		
'STEP AP242 BOM'	XML (P28) sub-assembly file, conforming to the AP242 Business Object Model		

Figure 6: Table of recommended Document Format Properties

6 STEP Compressed File Example

This section presents a STEP compressed file using AP214. The AP214 file in Part 21 format is compressed inside the STEP compressed file:

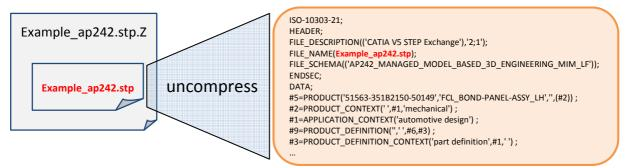


Figure 7: STEP compressed file

The following Part 21 excerpt is taken from the Recommended Practices for External References, and highlights the references to the file illustrated above:

```
#18 = SHAPE_REPRESENTATION('',(#17),#8);
#26 = PRODUCT('10001','L-BRACKET','NOT SPECIFIED',(#25));
#28 = PRODUCT_DEFINITION_FORMATION('','/ANY',#26);
#29 = PRODUCT_DEFINITION('design','',#28,#24);
#30 = PRODUCT_DEFINITION_SHAPE('','SHAPE FOR L-BRACKET',#29);
#31 = SHAPE_DEFINITION_REPRESENTATION(#30,#18);
[...]
#48 = DOCUMENT_TYPE('');
#49 = DOCUMENT_FILE('l-bracket_prt.stp','','',#48,'',$);
#51 = PROPERTY_DEFINITION('external definition','',#49);
#52 = PROPERTY_DEFINITION_REPRESENTATION(#51,#18);
```

```
© CAx Implementor Forum
```



```
#53 = EXTERNAL_SOURCE(IDENTIFIER(''));
#54 = IDENTIFICATION_ROLE('external document id and location',$);
#55 = APPLIED_EXTERNAL_IDENTIFICATION_ASSIGNMENT
      ('Example_ap214.stp', #54, #53, (#49));
[...]
#428 = DOCUMENT_REPRESENTATION_TYPE('digital', #49);
#433 = PRODUCT_RELATED_PRODUCT_CATEGORY('part',$,(#26,#72,#117,#159,
       #213, #245, #300, #374, #402));
#455 = APPLIED_DOCUMENT_REFERENCE(#49, '', (#29));
#456 = DOCUMENT('', '', $, #458);
#458 = DOCUMENT_TYPE('configuration controlled document version');
#459 = DOCUMENT_PRODUCT_EQUIVALENCE('equivalence',$,#456,#440);
#460 = ROLE_ASSOCIATION(#461, #455);
#461 = OBJECT_ROLE('mandatory', $);
[...]
#856 = PROPERTY_DEFINITION('document property', '', #49);
#857 = PROPERTY_DEFINITION_REPRESENTATION(#1856, #1855);
#855 = REPRESENTATION('document format', (#1853), #1854);
#853 = DESCRIPTIVE_REPRESENTATION_ITEM('data format', 'STEP AP214');
#854 = REPRESENTATION_CONTEXT('', 'document parameters');
```

7 STEP File Compression Benefits

Based on experience and depending on the file contents, a compressed STEP file is between 15% and 40% the size of the uncompressed original STEP file.

The following table represents test cases from CATIA V5 R20 converted to STEP AP214 with Geometric Validation Properties.

Test Case	Native File Size	Plain STEP File Size	Compressed STEP File Size
Low complexity	1.73 MB	2.2 MB	311 kB
Medium complexity	37.9 MB	57.1 MB	8.1 MB
High complexity	60.2 MB	172.3 MB	26.7 MB
Assembly (12 elements)	82 MB	188 MB	37.6 MB



Annex A References

- [1] Agreement on the compression mechanism for ifcZIP: <u>http://www.buildingsmart-tech.org/implementation/ifc-implementation/ifc</u>
- [2] ZIP Application Note (File format specification: <u>http://www.pkware.com/support/zip-app-note/</u>
- [3] CAx-IF References for External References, v2.1: http://www.cax-if.de/documents/rec_prac_ext_ref_v21.pdf